997.2 PDK TURBO INSTALLATION MANUAL

— REMOTE CONTROL SYSTEM FOR YOUR REFERENCE

1. Yellow: TPS voltage signal 0-5v


2. Red: key on switch

3. Brown: GND

4. One-way valve

5. Vacuum Electric valve

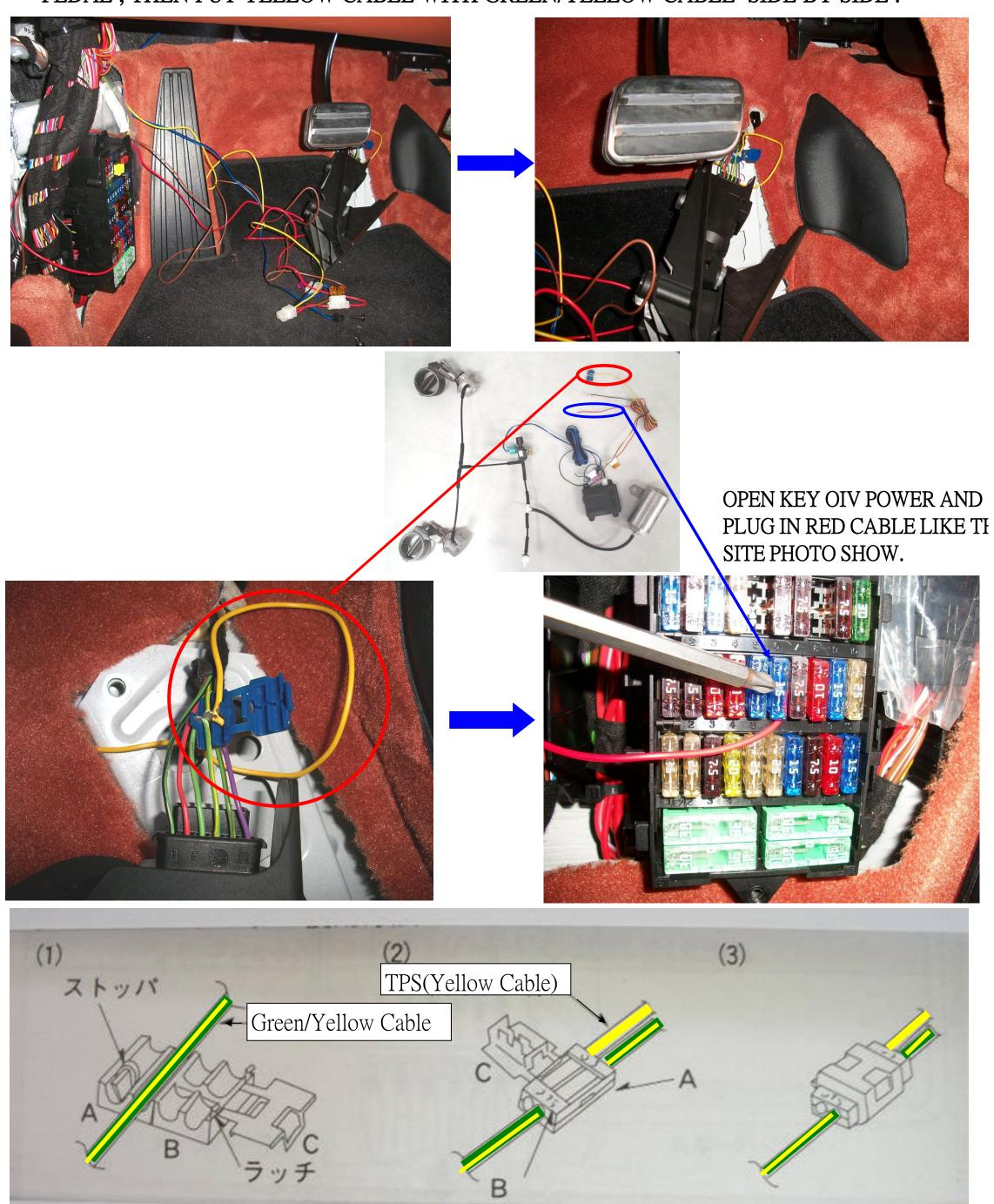
6. Vacuum Canister





二、SEARCH KEY OIV POWER⊕、GNDΘAND TPS VOLTAGE SIGNAL 0~5V ∘


1 \ YOU CAN FIND KEY OIV POWER AND ELECTRONIC ACCELERATOR AROUND GAS PEDAL, THEN PUT YELLOW CABLE WITH GREEN/YELLOW CABLE SIDE BY SIDE.




2 · GND : HANG ON GND

TILL NOW YOU ARE COMPLETED THE FIRST HALF OF INSTALLATION WORK.














THE PLACE IS LEFT FRONT WHEEL BACK.


三、CONNECT ELECTRIC VALVE 、ONE WAY VALVE AND VACUUM CANISTER



















WHEN YOU PUT VALVETRONIC MUFFLER IN AND CONNECT WITH VACUUM TUBE (A \ B), YOU ARE REALLY COMPLETED INSTALLATION.

